

### Greek Orthodox Archdiocese of America

## Department of Registry

Report to the 43<sup>rd</sup> Biennial Clergy-Laity Congress

Fr. Michael T. Kontogiorgis, *Director FrMichael@goarch.org* 

Athena Parisi, Assistant aparisi@goarch.org

Eleni Zikopoulos, Assistant ezikopoulos@goarch.org

The Department of Registry of the Archdiocese maintains a variety of records pertaining to the life and activities of the faithful of the Greek Orthodox Archdiocese of America. These records are often used to issue transcripts for the faithful who have lost original certificates (which are now needed for legal or ecclesiastical purposes). The Department also issues ecclesiastical licenses to marry, divorce decrees (following a Spiritual Court hearing), baptismal and chrismation certificates (for use by the priests), and forms for reporting deaths and funerals. Below is an overview of how some of these responsibilities are handled.

#### Parish Level

All records of baptisms, chrismations, weddings, divorces and funerals are maintained in the Parish Registry Books. The local parish priest relying on the information recorded in his parish's Registry Books issues transcripts upon receiving a request from the individual involved. The priest who prepares these transcripts signs these documents. His Hierarch then validates the authenticity of the priest's signature. These transcripts can be used as needed and serve the same function as those original certificates issued at the time of the Sacrament. In the case of a Church Divorce Decree the original, as issued, must be submitted when applying for an ecclesiastical marriage license and is the only time it is surrendered. Official copies may be used for legal purposes.

#### **Metropolis Level**

As of September 1, 1979, each Metropolis established a Registry Department, which processes marriage license requests, issues ecclesiastical licenses to marry, and maintains copies of the records for baptisms, chrismations, marriages, and funerals, as the parish priests submit them following the celebration of the various Sacraments. The Metropolis Registry Departments also maintain the petitions for divorces, the minutes of the Spiritual Court hearings that pertain to divorce petitions and copies of the divorce decrees issued. The Metropolis Registry Departments also issue to the priests certificates signed by the Metropolitan for baptisms and chrismations. (Prior to September 1, 1979, the Archdiocese Department of Registry did all of this for all the parishes of the entire Archdiocese of North and South America. Since then, this is only done for the parishes within the Direct Archdiocesan District.)

#### **Archdiocese Level**

The Archdiocese Department of Registry maintains the records of weddings and divorces from 1923 until August 31, 1979, that took place throughout the Archdiocese. Since September 1, 1979, only those records that pertain to the parishes of the Direct Archdiocesan District are kept at the Archdiocese Registry Department. Records of baptisms, chrismations and funerals as the parish priests submit them are also stored at the Archdiocese.

The Archdiocese also coordinates the tabulation of sacramental statistics from throughout the Archdiocese. This information is published annually in the *Yearbook* of the Archdiocese. Since 1996, those statistics only include the United States of America and the Bahamas, as the Archdiocese became the Archdiocese of America.

As a result of a Leadership 100 Grant recently awarded the Department of Registry, the Department will be addressing the process of more adequately securing the millions upon millions of documents that are presently housed in the lower basements of the Archdiocese and will be seeking to explore utilizing the latest technology to address the enormous task of sorting, indexing and cataloguing the paper records archived, as well as to investigate the possibility of processing certificates and documents electronically, in order to:

1) Make it feasible to access the documents that the faithful request in a timely manner;

Report to the 43<sup>rd</sup> Biennial Clergy-Laity Congress Department of Registry Page 3 of 3

- 2) Provide multiple copies of the archiving media for storage and safekeeping at secure locations across the country;
- 3) Provide the parish priests the ability to process affidavits and certificates in a more timely fashion; and,
- 4) Enable the Archdiocese and each Metropolis to have close to real-time statistics of sacraments being celebrated across the country and in each Metropolis.

Accurate documentation and the ability to provide such documentation will become even more critical in the years ahead. The Department of Registry is committed to utilizing the resources at its disposal to ensure that the faithful of the Archdiocese of America have access to the information and documentation that they may require from time to time.

# REGISTRY STATISTICS OF THE GREEK ORTHODOX ARCHDIOCESE OF AMERICA 1990 - 2014

		CHRIS-	MARR	IAGES	DIVO		
		MATIONS	BETWEEN	INTER-	BETWEEN	INTER-	
YEAR	BAPTISMS		<u>ORTHODOX</u>	<u>CHRISTIAN</u>	<u>ORTHODOX</u>	<u>CHRISTIAN</u>	FUNERALS
1990	9,350	1,079	2,187	3,769	402	338	4,308
1991	9,142	1,072	2,191	3,520	409	331	4,090
1992	9,204	1,055	1,922	3,530	347	417	3,972
1993	9,427	1,209	2,032	3,429	354	395	4,041
1994	9,232	1,186	2,094	3,137	345	379	4,151
1995	9,172	1,127	2,045	3,575	364	358	4,223
1996	7,155	939	1,267	2,588	282	372	3,313
1997	7,394	974	1,400	2,499	288	361	3,601
1998	7,203	966	1,448	2,477	339	336	3,445
1999	7,438	995	1,497	2,542	278	349	3,620
2000	7,300	1,010	1,411	2,416	267	324	3,829
2001	7,132	1,117	1,298	2,341	287	313	3,668
2002	6,894	1,116	1,521	2,267	298	395	3,615
2003	7,083	1,111	1,526	2,198	281	373	3,692
2004	7,048	1,135	1,354	2,112	269	291	3,644
2005	6,744	1,052	1,387	2,102	263	277	3,318
2006	6,635	915	1,406	1,868	245	258	3,670
2007	6,669	931	1,253	1,839	256	257	3,412
2008	6,761	985	1,165	1,657	236	277	3,972
2009	6,496	946	1,138	1,606	221	273	3,937
2010	6,366	947	1,078	1,631	217	220	3,900
2011	6,289	914	1,129	1,539	242	214	3,844
2012	6,286	871	1,133	1,488	193	184	4,161
2013	5,842	850	970	1,470	221	241	4,189
2014	5,816	841	1,000	1,411	207	199	4,362
			36,852	59,011	7,111	7,732	
			Total Ma	arriages	Total D		
TOTALS	184,078	25,343	95,	863	14,	843	95,977

<sup>\*\*</sup> In 1996, the Greek Orthodox Archdiocese of North and South America became the Archdiocese of America. As a result, statistics from Canada, Central America and South America were no longer included in Registry tabulations.

## Wedding Comparisons 1963 - 2014 Greek Orthodox Archdiocese of America

<u>Year</u>	Orthodox/Orthodox	Inter-Christian	<u>Total</u>	% Orthodox/Orthodox
1963	2,890	1,135	4,025	71.80%
1964	2,885	1,190	4,075	70.80%
1965	3,124	1,259	4,383	71.28%
1966	2,788	1,405	4,193	66.49%
1967	2,245	2,145	4,390	51.14%
1968	2,245	2,145	4,390	51.14%
1969	3,745	1,755	5,500	68.09%
1970	2,633	1,743	4,376	60.17%
1971	2,802	2,388	5,190	53.99%
1972	3,253	2,401	5,654	57.53%
1973	2,633	2,476	5,109	51.54%
1974	2,638	2,541	5,179	50.94%
1975	2,910	2,568	5,478	53.12%
1976 1977	2,537 2,521	2,201 2,438	4,738 4,959	53.55% 50.84%
1977	2,295	2,436 2,445	4,740	48.42%
1976	2,295 2,512	2,445 2,412	4,740	51.02%
1980	2,009	2,660	4,669	43.03%
1981	1,781	3,104	4,885	36.46%
1982	1,936	3,175	5,111	37.88%
1983	1,960	3,287	5,247	37.35%
1984	1,821	3,322	5,143	35.41%
1985	2,200	3,387	5,587	39.38%
1986	1,900	3,253	5,153	36.87%
1987	1,850	3,673	5,523	33.50%
1988	2,001	3,710	5,711	35.04%
1989	2,144	3,904	6,048	35.45%
1990	2,187	3,769	5,956	36.72%
1991	2,191	3,520	5,711	38.36%
1992	1,922	3,530	5,452	35.25%
1993	2,032	3,429	5,461	37.21%
1994	2,094	3,137	5,231	40.03%
1995	2,045	3,575	5,620	36.39%
1996	1,267	2,588	3,855	32.87%
1997	1,400	2,499	3,899	35.91%
1998	1,448	2,477	3,925	36.89%
1999	1,497	2,542	4,039	37.06%
2000	1,411	2,416	3,827	36.87%
2001	1,298	2,341	3,639	35.67%
2002	1,521	2,267	3,788	40.15%
2003 2004	1,526 1,354	2,198	3,724	40.98% 39.07%
2004	1,35 <del>4</del> 1,387	2,112 2,102	3,466 3,489	39.75%
2005	1,406	1,868	3,469	42.94%
2007	1,253	1,839	3,092	40.52%
2008	1,165	1,657	2,822	41.28%
2009	1,138	1,606	2,744	41.47%
2010	1,078	1,631	2,709	39.79%
2011	1,129	1,539	2,668	42.32%
2012	1,133	1,488	2,621	43.23%
2013	970	1,470	2,440	39.75%
2014	1,000	1,411	2,411	41.48%
Totals	103,110	127,133	230,243	44.78%

In 1996, the Greek Orthodox Archdiocese of North and South America became the Archdiocese of America. As a result, statistics from Canada, Central America and South America were no longer included in Registry tabulations.

#### Registry Statistics: January 1st - December 31st, 2014

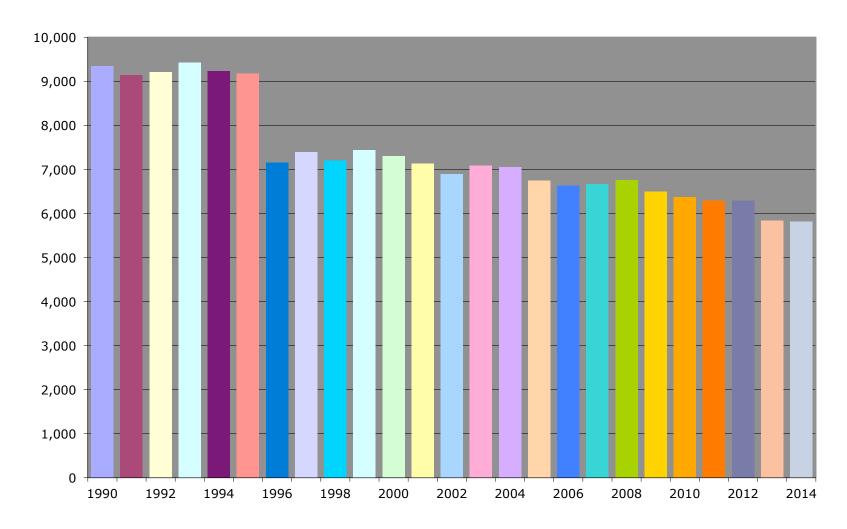
				MARRIAGES		DIVORCES			
	BAPTISMS	CHRIS- MATIONS	Greek Orthodox	Inter- Christian	Total	Greek Orthodox	Inter- Christian	Total	FUNERALS
Archdiocesan District	1,288	83	215	250	465	32	19	51	800
Metropolis of Atlanta	662	117	138	166	304	51	30	81	339
Metropolis of Boston	572	84	76	145	221	14	20	34	869
Metropolis of Chicago	760	68	142	181	323	25	41	66	401
Metropolis of Denver	403	91	72	84	156	18	17	35	208
Metropolis of Detroit	419	98	69	109	178	10	11	21	350
Metropolis of New Jersey	758	76	119	215	334	22	20	42	604
Metropolis of Pittsburgh	339	69	51	101	152	15	17	32	363
Metropolis of San Francisco	615	155	118	160	278	20	25	45	428
TOTALS	5,816	841	1,000	1,411	2,411	207	200	407	4,362

#### Greek Orthodox Archdiocese of America District/Metropolis 2014 Registry Statistics by Percentage

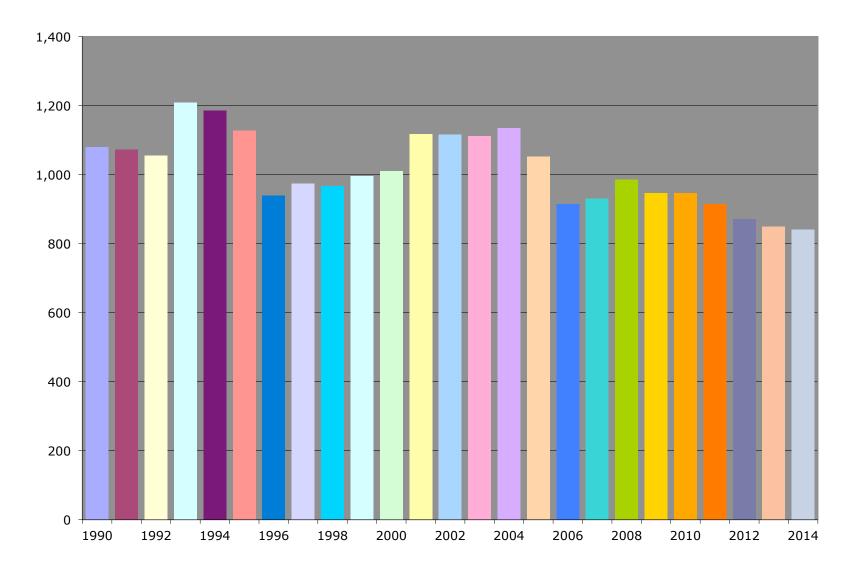
			% of Wedding Total						District/Metropolis	
	Baptisms	% of Totals	Chrismations	% of Totals	Orth./Orth. Weddings	for Distr/Metropolis	Inter-Christian Weddings	Total	% of Arch. Weddings	
Arch. District	1,288	22.15%		9.87%	215	46.24%	250	465	19.29%	
Atlanta	662	11.38%	117	13.91%	138	45.39%	166	304	12.61%	
Boston	572	9.83%	84	9.99%	76	34.39%	145	221	9.17%	
Chicago	760	13.07%	68	8.09%	142	43.96%	181	323	13.40%	
Denver	403	6.93%	91	10.82%	72	46.15%	84	156	6.47%	
Detroit	419	7.20%	98	11.65%	69	38.76%	109	178	7.38%	
New Jersey	758	13.03%	76	9.04%	119	35.63%	215	334	13.85%	
Pittsburgh	339	5.83%	69	8.20%	51	33.55%	101	152	6.30%	
San Francisco	615	10.57%	155	18.43%	118	42.45%	160	278	11.53%	
Totals	5,816	100%	841	100%	1,000	41.48%	1,411	2,411	100%	

	Orth./Orth. Divorces	Inter-Christian Div.	<u>Total</u>	% of Totals	<u>Funerals</u>	% of Totals
Arch. District	32	19	51	12.53%	800	18.34%
Atlanta	51	30	81	19.90%	339	7.77%
Boston	14	20	34	8.35%	869	19.92%
Chicago	25	41	66	16.22%	401	9.19%
Denver	18	17	35	8.60%	208	4.77%
Detroit	10	11	21	5.16%	350	8.02%
New Jersey	22	20	42	10.32%	604	13.85%
Pittsburgh	15	17	32	7.86%	363	8.32%
San Francisco	20	25	45	11.06%	428	9.81%
Totals	207	200	407	100%	4,362	100%

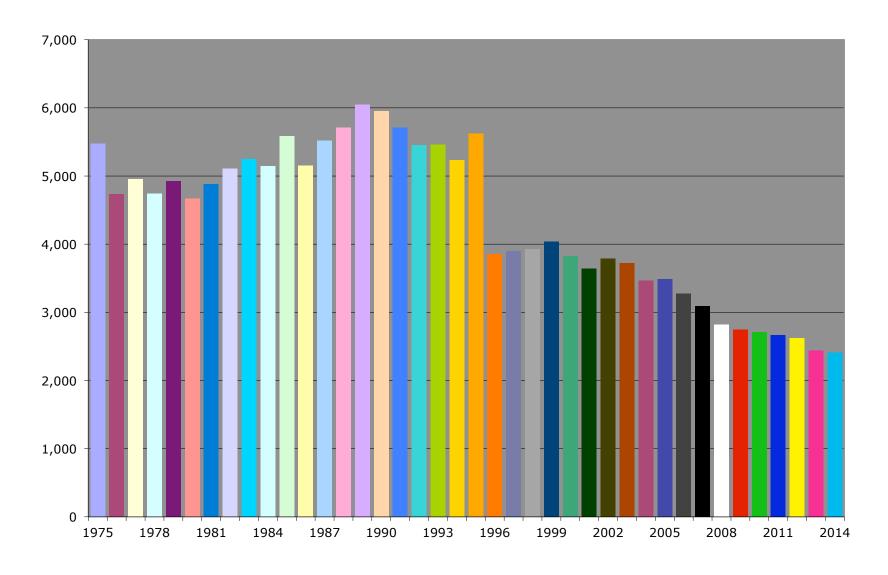
**Baptisms 1990 - 2014** Greek Orthodox Archdiocese of America



Chrismations 1990 - 2014 Greek Orthodox Archdiocese of America



Weddings 1975 - 2014 Greek Orthodox Archdiocese of America



Funerals 1990 - 2014 Greek Orthodox Archdiocese of America

